abbeymill.biz








Superb Offices near Guildford

3129 sq.ft

TO LET

It's All About The Location

Abbey Mill Business Park with excellent parking, is set in a tranquil picturesque setting less than



- Fully fitted space Ready for occupation
- No traffic
 No queues in or out of the business park
- Excellent parking17 Parking spaces
- Superb connectivity

Up to 1GB fibre installed

- Extensive landscaped grounds
- Award winning pub/ restaurant (The Stag) adjoining
- Free fishing


















Specifications of the building include:-

- □ High-efficiency VRV air conditioning
- Full access raised floors
- Suspended ceilings with LG7 lighting
- Passenger lift
- Feature reception area
- Superb energy performance rating of B - very good
- Glass partitioning, network cabling and floor recessed power sockets

Availability	sq. ft	m²
First Floor	3129	291
17 car parking spaces		
Total (Approx)	3129	291



Abbey Mill Business Park • Eashing • Nr. Guildford • Surrey • GU7 2QJ

Location - GU7 2QJ



Abbey Mill Business Park is surrounded by attractive countryside in a tranquil island setting on the River Wey at


Eashing less than half a mile from the A3 dual carriageway.

Access to the road network is excellent with junction 10 of the M25 approximately 15 minutes away, whilst junction 4 of the M3 is equally accessible by the A31 Hog's Back and the A331 Blackwater Valley Relief Road.

Godalming train station which offers a fast service to London is less than 2 miles.









View the video tour www.abbeymill.biz

WADHAM § ISHERWOOD 01483 300176 01252 710822 www.wadhamandisherwood.co.uk

Nick Reeve nick@wandi.co.uk Peter da Silva pds@wadhamandisherwood.co.uk Lambert Smith Hampton

01483 538181 www.lsh.co.uk

Tim Shaw TGShaw@lsh.co.uk



www.richardcook.ltd.uk

Disclaimer: These particulars do not form part of any offer or contract. They are issued as a general guide but do not constitute representation of fact and should be independently checked by all on behalf of prospective purchasers or tenants. Interior photography may be representative of similar rooms within the development. Images throughout this brochure span from original build to the current date.

TERMS

Available to let.

Contact agents above for viewing and further details.